

POPPACK

Fast. Simple. Affordable.



Made in UK, PopPack is the perfect one-for-one LED replacement for single and twin fluorescent battens, and the simple, efficient solution for new installations. It is ideal for office, industry and retail applications where corridors, storages, service rooms, general circulation and other functional rooms can be found. With our comprehensive portfolio you can realise both large and small projects in a fast, cost-effective and energy-efficient manner.

APPLICATIONS



STORAGES



CORRIDORS & CIRCULATION AREAS



SERVICE ROOMS

EASY INSTALLATION



Open lumingire by unclipping front spine



Bring power cable through cable entry, fix base tray to mounting surface



Attach suspension cord between base tray and front spine



Connect power cable to terminal block



Close luminaire by clippina front spine onto base tray

POPPACK SAVE TIME. SAVE MONEY. SAVE ENERGY.





Flexibility and efficiency

PopPack gives flexibility in lighting design for both new and refurbishment projects through the offer of four lengths and ten lumen outputs. With an efficacy of up to 147 lm/W, PopPack makes it possible to fulfil different illumination requirements whilst minimising energy use.



Simple and secure

PopPack's click-in system enables fast and simple installation. Slots in the spine make alignment easy. Multiple cable entries and terminal blocks with capacity for loop-in/loop-out 2.5 mm² wires. Optional screws can be added to end caps to lock the housing, restricting access to components to ensure increased security.



Controls and emergency

PopPack slashes maintenance costs, with a 50000-hour rated life, equivalent to 16 years at 12 hours per day, 5 days per week operation. Additional savings can be achieved via DALI control or an integral PIR sensor, as well as corridor function. A self-contained 3-hour emergency version is also available.

TECHNICAL DATA









L80 @Ta 25°C



IP20



WIDE BEAM





E3D (ON REQUEST)



PIR SENSOR, DALI DIMMABLE, CORRIDOR COR ON REQUEST)



147 lm/W



1700 lm, 2300 lm, 3000 lm 6500 lm, 7000 lm, 9000 lm



4 LENGTHS: 1500 mm, 1800 mm

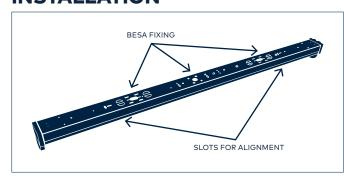




(0°C / +25°C FOR EMERGENCY VERSION)



INSTALLATION



MATERIAL

Batten:

pre-coated roll form steel, white (RAL9016)

End caps/lamp holders:

injection moulded polycarbonate, white

Diffuser:

textured opal acrylic

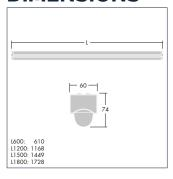
ACCESSORIES

SCREW KIT x20 (59010828)

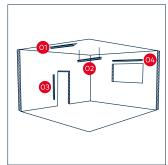
SCREW KIT x100 (59010829)

WIRE SUSPENSION KIT 2M (96627711)

DIMENSIONS



MOUNTING



01 Ceiling

02 Suspended

03 Vertical wall

04 Horizontal wall

Configure a lighting solution with myProduct. The myProduct configurator allows you to quickly and easily configure a lighting solution.

Try it now at www.thornlighting.com/myproduct